

Irish Social Attitudes: Key findings from ESS 2018-19

Micheal Collins, Mathew Creighton, Philip O'Connell







### The European Social Survey

- Academically driven cross-national comparative survey
- Attitudes, beliefs and behaviour patterns
- All residents aged over 15 in private households
- Every 2 years since 2001
- More than 30 countries
- Ireland has participated in each of the 9 rounds with support from Irish Research Council
- Round 10 due for fieldwork when conditions permit



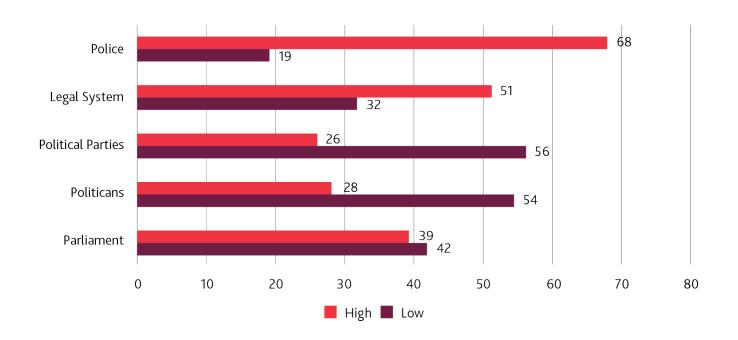
### ESS9 in Ireland

- Fieldwork: Nov 2018-April 2019 by Behaviour & Attitudes
- Random probability sample of households
- Random selection of respondent within household (1<sup>st</sup> birthday)
- Face-to-face interviews of 2,217 individuals
- Response rate: 62%
- Irish ESS Coordinator Team:
  - P.I.s: O'Connell, Collins & Creighton
  - De-facto coordinator: Daniel Capistrano
  - Project Manager: Susan Butler



## 1. Trust in Institutions

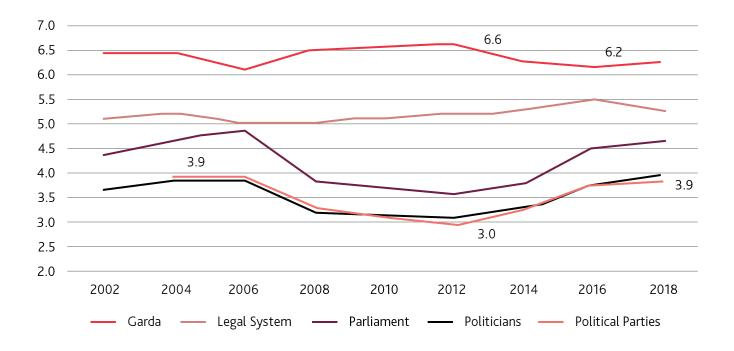




#### **Trust in Political Actors and Institutions, 2018**

Two-thirds have high levels of trust in Gardai, and half have high trust in legal system Trust in politicians and parties is much lower – 55% have low levels of trust

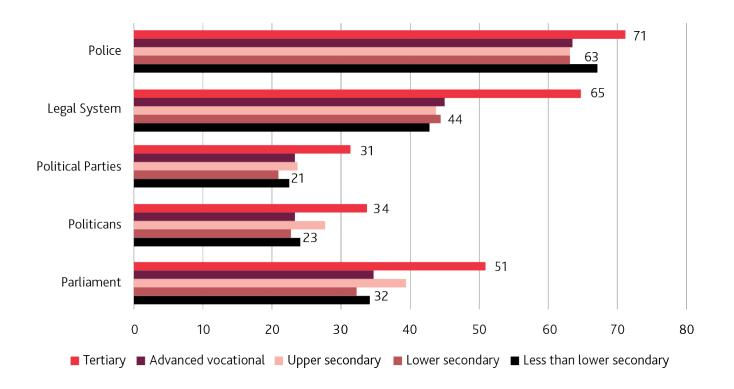




#### Mean Levels of Trust in Political Actors and Institutions, 2002-2018

Trust in Gardai and legal system has been stable over time, while trust in politicians and political institutions fell during Great Recession and recovered in recent years





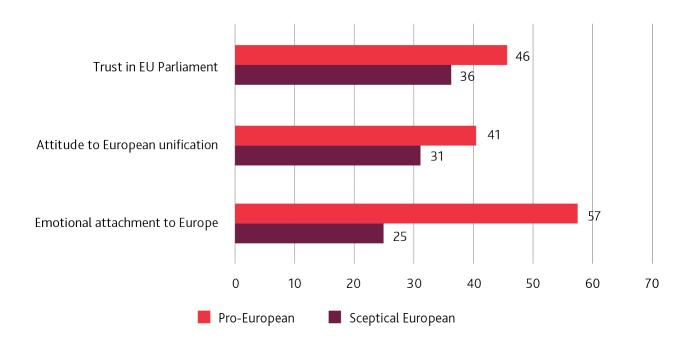
Per cent Indicating High Levels of Trust in Politics and Institutions: 2018

Levels of trust are greater among those with higher levels of education, although comparatively low trust in politicians is pervasive



# 2. Perception of the EU

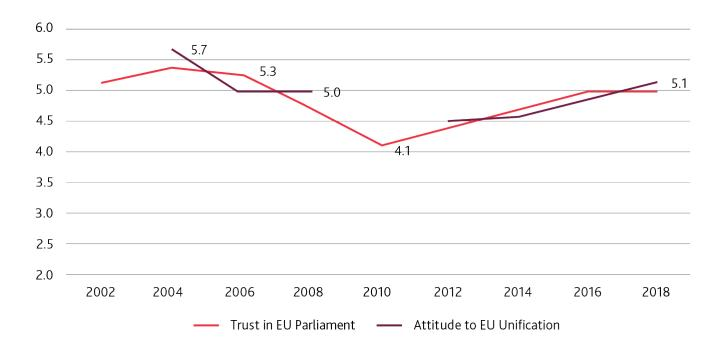




#### Pro- and Sceptical attitudes to Europe

Irish residents have more trust in European Parliament than in the Dail and more trust than distrust EU Parliament. 31% are not in favour of further EU unification, but 41% favour further integration. 57% have relatively strong attachment to Europe.





#### Trust in the EU Parliament and Attitudes to EU Unification: 2002-2018

Trust in EU Parliament fell sharply during Recession and reign of EU-ECB-IMF Troika and recovered since, but not fully. Attitudes to EU unification follow similar pattern



# 3. Irish Unity / Referendum



### **Attitudes to Policy on Irish Unity**

- When asked about long-term policy, 46% opted for Irish unity, but many refused or did not know.
- Excluding refusal and don't know, 54% are in favour of Irish unity

Do you think the long-term policy for Northern Ireland should be for it	All	Excluding refusal/don't know
	%	%
to remain part of the UK with Direct Rule	13.5	15.8
to remain part of the UK with devolved government	23.1	27.1
or, to reunify with the rest of Ireland	45.8	53.7
Other	2.9	3.4
Refused/Don't know	14.6	
	100	100

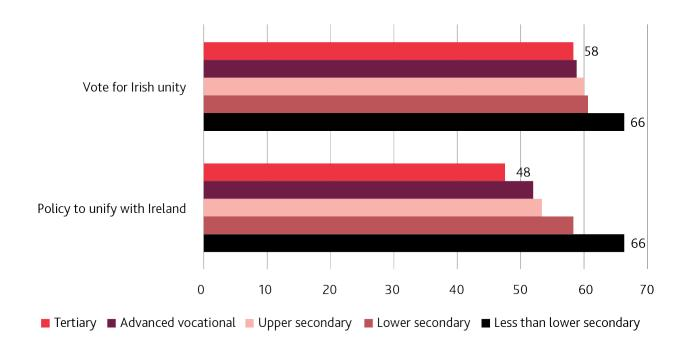


### **Voting Preferences in a Referendum**

- Almost 53% would vote for Irish unity in a referendum, but many refused or responded they would not vote.
- If non-voters were excluded, 60% would vote for unification
- If both non voters and refusals were excluded, the majority on favour of unity would be over70%

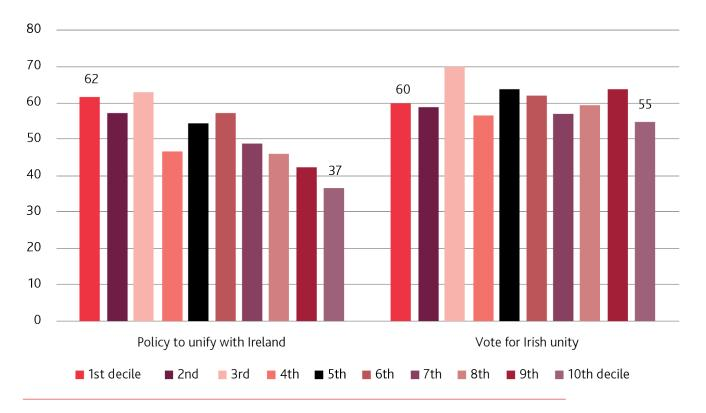
How would you vote in a referendum on whether Northern Ireland should leave the UK and unite with the Republic of Ireland?	All	Excluding non- voters
	%	%
I would vote for NI to remain part of UK	21.9	25.0
I would vote for NI to unite with RoI	52.6	60.0
I wouldn't vote	12.4	
Refused/Don't know	13.2	15.1
	100	100





Policy and voting preferences in relation to Irish Unity by education: 2018



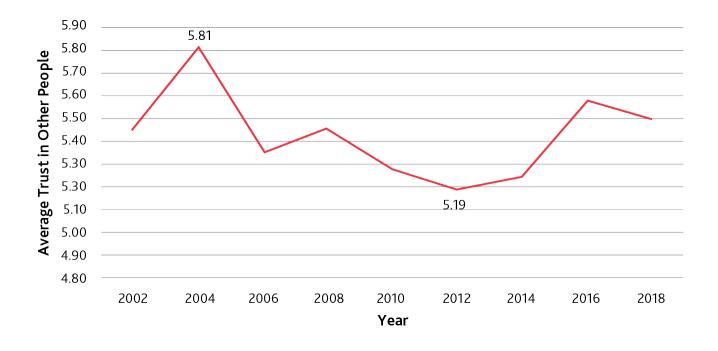


Policy and voting preferences in relation to Northern Ireland by income decile: 2018



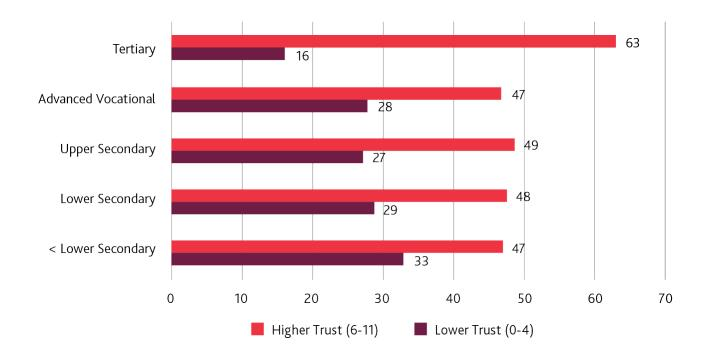
## 4. Trust





Average response to the question "generally speaking, would you say that most people can be trusted, or that you can't be too careful in dealing with people?" in Ireland: 2002-2018



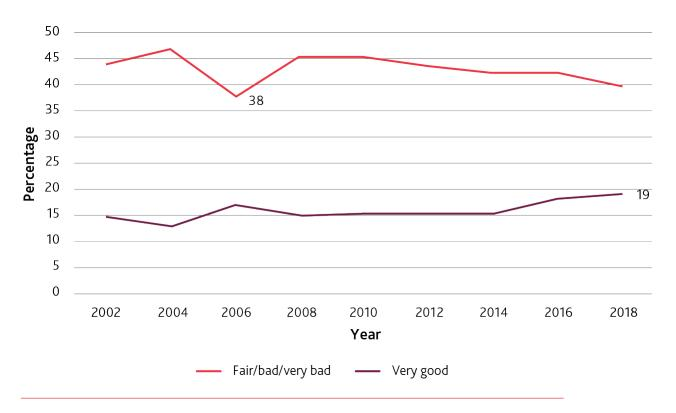


Response to question "generally speaking, would you say that most people can be trusted, or that you can't be too careful in dealing with people?" in Ireland: 2018



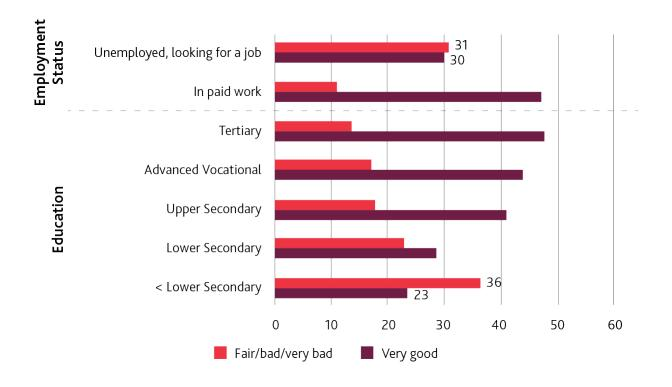
## 4. Health and Health Services





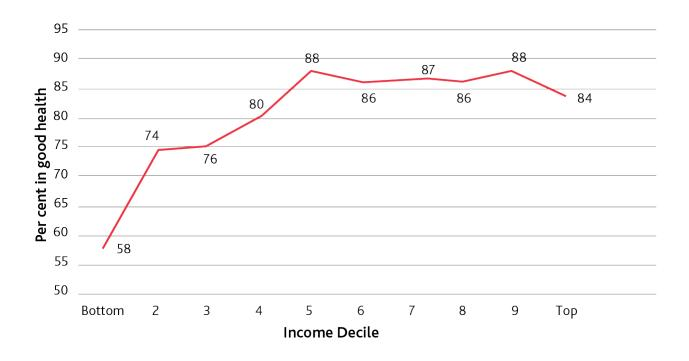
The percentage of the population who report "Very Good" or "Fair/Bad/Very Bad" health in Ireland: 2002-2018.





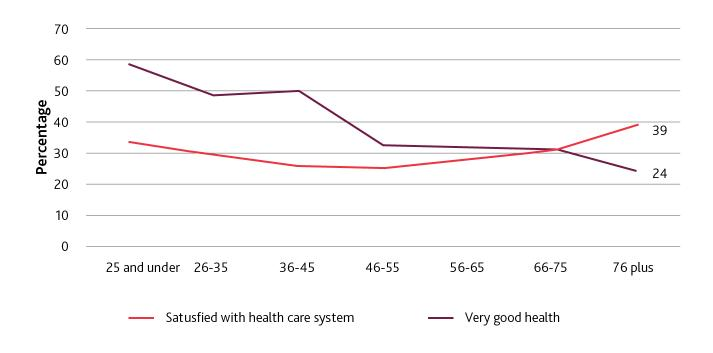
The percentage of the population who report "Very Good" or "Fair/Bad/Very Bad" health by employment status and education in Ireland: 2018



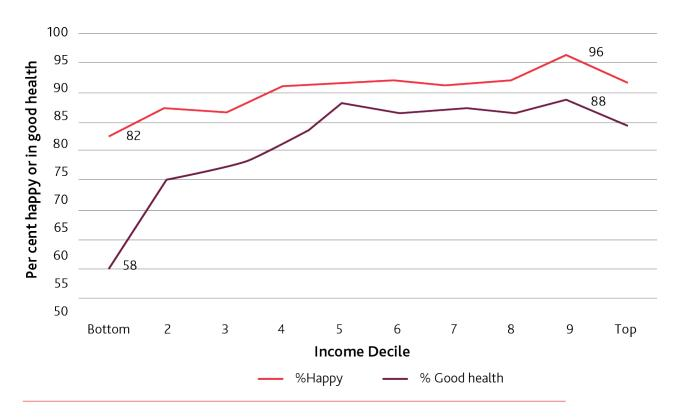


Health and the Income Distribution: 2018





The percentage of the population who report higher satisfaction with the health care system in Ireland and "very good" health by age categories: 2018

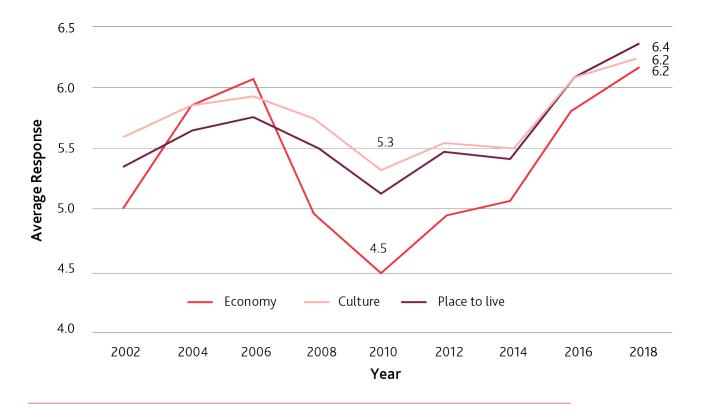


Happiness, General Health and the Income Distribution: 2018



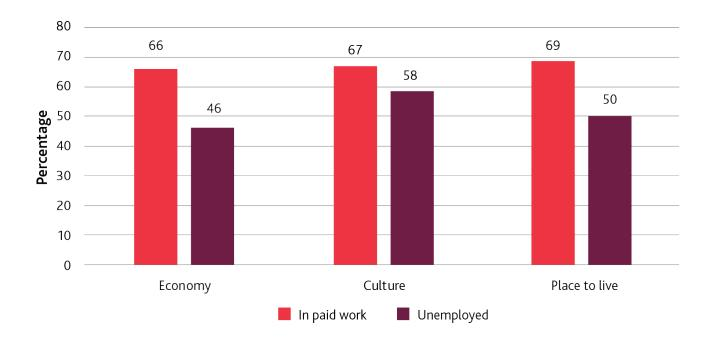
# 5. Immigration





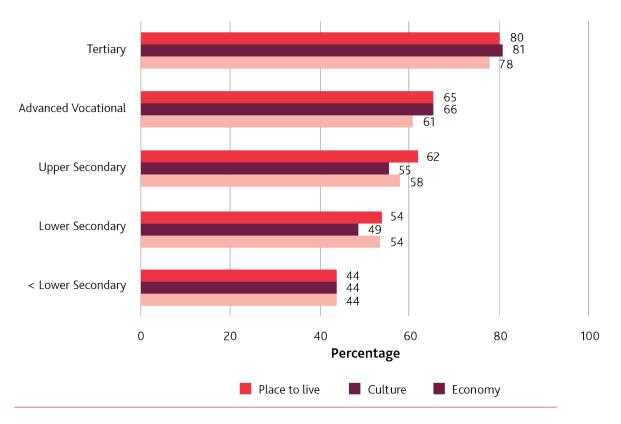
Average Perception of the impact of immigration on the economy, culture and life in Ireland: 2002-2018





Percentage who positively view the impact of immigration on the economy, culture and as a place to live by employment status in Ireland: 2018





Percentage who positively view the impact of immigration on the economy, culture and as a place to live by education in Ireland: 2018



## 6. Satisfaction



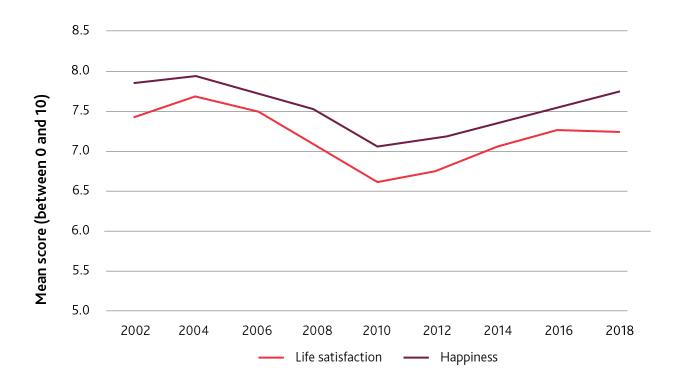
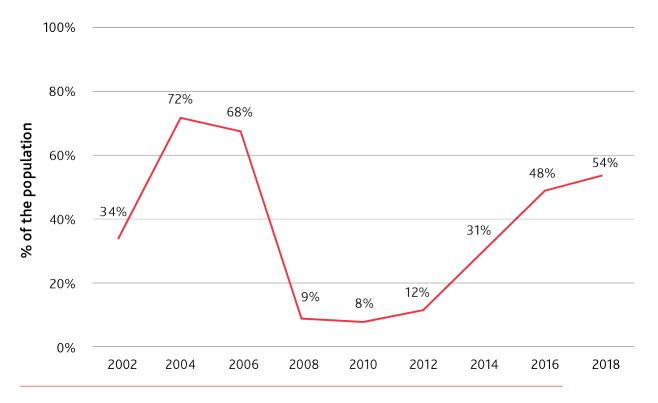


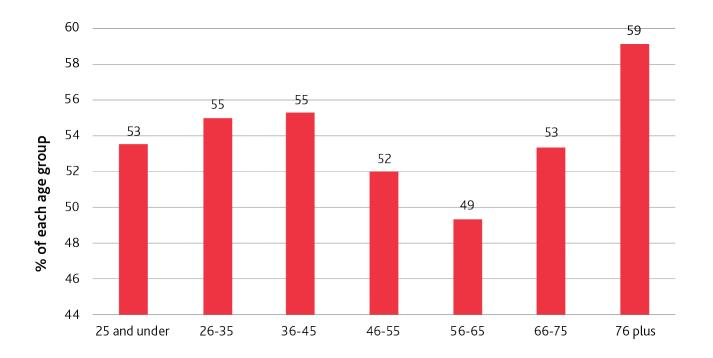
Figure 5.1: – Average Level of Life Satisfaction and Happiness among the Irish Population: 2002-2018





Proportion of the Population Satisfied with the Present State of the Economy: 2002-2018



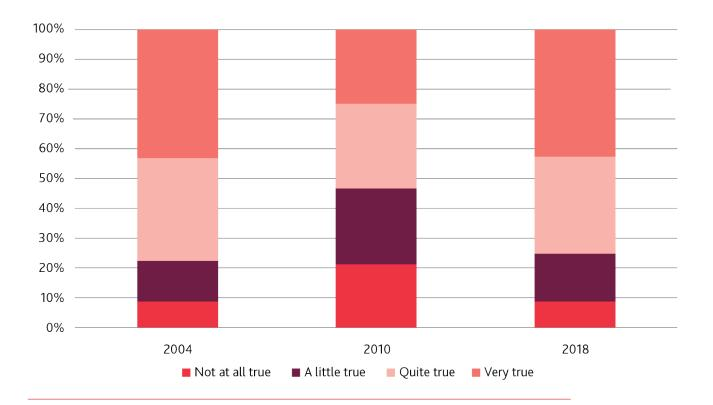


Satisfaction with the Present State of the Economy, by age group in 2018



# 7. Precarity





Proportion of workers who perceive their current job as secure: 2004, 2010 and 2018



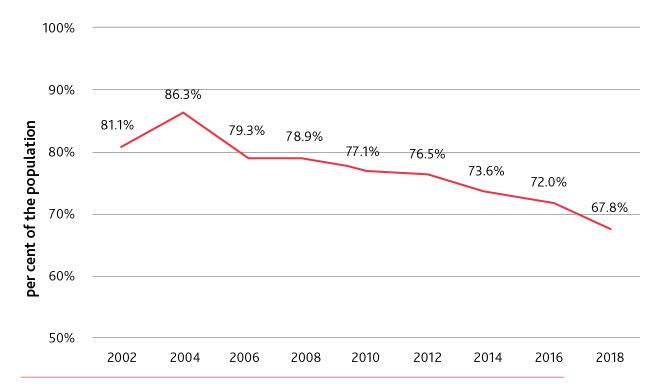


How you feel about your Household's Income, by income quintile in 2018



# 8. Religion





Proportion of the Population Belonging to any particular Religion: 2002-2018



### Conclusion

- ESS provides unique representative portrait of behaviours and attitudes in Ireland
  - Comparatively and over time
- Irish Social Attitudes in 2018-19 is available at http://gearybackup.ucd.ie/ESS Geary Round9.pdf
- All ESS data are available at:
  - www.europeansocialsurvey.org/
- Preparations are under way for ESS10
  - Including a special module on Covid-19

